





Solaris™ Day/night High-Speed Dome Camera with 26x Optical Zoom

CCDS1425-DNX

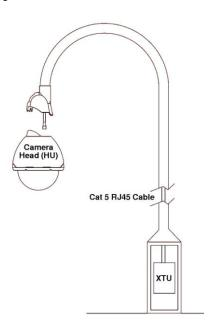
- High-speed dome camera
- High-resolution 1/4" Day/Night camera (SONY EX-VIEW CCD)
- High sensitivity up to 0.01 lux in night mode
- 26x optical zoom
- 12x digital zoom
- Tilt/pan speed up to 360 °/s
- Zoom proportional speed control
- Multi-protocol implementation
- Installation-friendly using External Termination Unit XTU
- XTU with 7 alarm-inputs and tamper alarm

Solaris™ offers accuracy, speed, reliability and high quality images. With its unique split concept External Termination Unit (XTU) and camera Head Unit (HU), Solaris™ has proven to be the solution of choice for installers and end-users around the world. From shops to holiday resorts, hospitals to commercial premises, with perfect picture quality, Solaris™ ensures security is kept at its highest. These new developments in dome technology now bring you more features than ever before.

The new Solaris[™] Day/Night high-speed dome CCDS1425-DNX includes a 26x optical zoom Day/Night camera with exceptional low-light performance. A mechanically removable IR-cut filter allows the dome camera to provide good color picture quality in the day mode and IR sensitive monochrome pictures in the night mode. The integrated 26x optical zoom enables the observation of large sceneries as well as recognition of the smallest details.

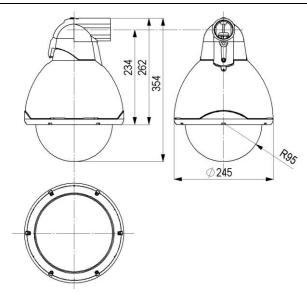
The Solaris™ Dome is very simple to install and commissioning is trouble-free thanks to the XTU. The XTU provides a weather and tamper proof housing for the PSU and all video, data, alarm and power connections to the dome. The Solaris™ HU is factory sealed. This means there is never any need to open it! Once in place, there is no requirement for high-level access. Therefore, there is no need for ladders or expensive access platforms!

Address, protocol and test settings are all configured via a menu driven LCD display in the XTU. There are no switch / button combinations to look up, work out or remember. Using the XTU you can also control Solaris™ and verify video on the LCD panel. The XTU comes with 10-m cable as standard, plus it can also be positioned up to 30 m away from the Dome Head Unit (HU) and up to 500 m from the Control Room. With the XTU, installation is simplified. Checking and fault finding can all be done at ground level.

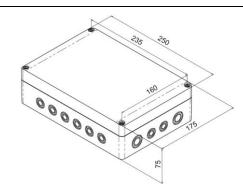


- Ease of installation with all external connections made at ground level via XTU
- Local XTU on-screen verification of video signal
- Set-up via user-friendly XTU LCD panel replacing conventional switches and jumpers
- All Solaris[™] features are available when used with third party controllers or DVRs with limited functionality
- A single 'Cat 5' RJ45 cable is used to link to the XTU to the HU.

Dimensions [mm]



Dome Head Unit (HU)



External Termination Unit (XTU)

Electrical 26x optical Day/Night (PAL): CCDS1425-DNX Camera types Also available 18x optical Colour (PAL): CCDS1425-ST 18x optical Day/Night (PAL): CCDS1425-DN 36x optical Day/Night (PAL): CCDS1425-DN36 XTU: 110 - 230 V AC (50/60 Hz, max. 1 A) Input voltage Dome unit: 18 V DC, supplied from the XTU via the 'Cat 5' RJ45 cable In-rush current XTU 40 / 20 A peak (110/230 V AC) Plug Connections Video: BNC coax Power: Screw terminal block C type (Coax): BNC D type (Twisted Pair): Screw terminal block Alarm, Relay & Photon: Screw terminal block Contact rating (relay) 1.5 A (24 V DC) Operational Manual: 0 - 90 °/s; preset: 360 °/s Pan speed Pan travel 360° continuous Tilt speed Manual: 0 - 90 °/s; preset: 360 °/s Tilt travel +10 to -100° **Presets** Max. 99 (Depending on protocol and controller) Tours 32 positions, fully programmable for sequence, dwell and speed Preset accuracy 0.3° SIMATRIX NEO, SIMATRIX SYS/648/164 via CAC0103, Control hardware CKA3210, CKA4820, SISTORE AX, CX, MX, SX, Visilynx V3i, Visilynx II, Visilynx 2+, 6000 series, 600 series variable speed Protocols* Molynx 'C' & 'D'(coax and rs485), Siemens CCDA, Visilynx PCCon, Ernitec, Pelco-D, Pelco-P, Philips, Photon, VCL, Vicon, Videmech Universal Video outputs XTU: nominal (no gain) VBS 1.0 V_{pp} (sync negative) Electromagnetic Compliant with EMC directive 2004/108/EC compatibility Alarm inputs Opto-coupled (short to alarm com.) Mechanical Material Injection moulded polycarbonate (GE Lexan EXL9134) Mounting Wall/ceiling, corner, parapet, pole, recessed ceiling tile or pendant mount (pendant mount standard 1.5" BSP parallel) Weight Boxed 6.80 kg, XTU only (no cables) 1.50 kg, DOME UNIT only (no cables) 2.60 kg Pure white RAL 9010 Colour Bubble type Application Indoor or outdoor - all models **Environmental** Degree of protection IP67 -10 to +40 °C Ambient temperature, (-20 °C after unit has been powered up for 3 hours) operating Ambient temperature, -20 to +60 °C storage

| | Camera module | | |
|----------------------|---|---|---------|
| | Television standard | PAL, 2:1 interlace H: 15,625 Hz, V: 50 Hz | |
| | Image sensor | 1/4" type IT CCD (EX View HAD) | |
| | Pixels | Effective (PAL): 430000 | |
| | Horizontal resolution | 480 TV lines | |
| | Minimum illumination | Colour: 0.05 lx, B/W: 0.01 lx | |
| | Signal/noise ratio | ≥50 dB | |
| | Shutter speed | 1/1 to 1/10000 s, 22 steps | |
| | White balance control | Auto / One Push | |
| | Gain control | Auto (-3 to 28 dB, 2 dB steps) | |
| | Zoom | 12x digital | |
| | Lens | 26x zoom 3.5 to 91 mm (F1.6 to F3.8) | |
| | Angle of view | Horizontal: 2.2° (tele) to 54.2° (wide) | |
| | Minimum object distance | Wide end: 320 mm | |
| | | Tele end: 1500 mm | |
| | Focus type | Manual/automatic | |
| | *) Note: 3 rd party protocols may be subject to change without notice. | | |
| Details for ordering | | | |
| | Part no. | Designation | Weight |
| | CCDS1425-ST | 1/4" high-resolution dome, | 6.80 kg |
| | | 24 privacy zones, 26x zoom, | · · |
| | | Colour/mono, clear bubble, IP67, | |
| | | supplied with 110 – 230 V AC XTU | |
| | CCDS1425-DH | Dummy dome, IP67 | 2.00 kg |
| | | (no camera or XTU) | |
| Accessories | | | |
| | Туре | Designation | Weight |
| | CCDS1425-PM | Ceiling pendant mount | 3.00 kg |
| | CCDS1415-FM | Recessed ceiling tile mount | 2.00 kg |
| | CCDS1425-WM | Wall mount | 3,40 kg |
| | CCDS1415-CMA | Corner mount adapter | 5.00 kg |
| | CCDS1415-BM | Parapet mount adapter | 1.00 kg |
| | CCDS1415-RTU | Remote termination unit (RTU) | 1.30 kg |
| Spare parts | | | |
| | Туре | Designation | Weight |
| | CCDS1425-XTU | External Termination Unit (XTU) | 2.00 kg |
| | CCDS1415-BC | Clear bubble | 1.00 kg |
| | 0020111020 | Clour bubble | 1.00 Kg |

Issued by Williams Electronics Ltd. Unit 9 – 10 Wernddu Court, Caerphilly Business Park, Caerphilly, CF83 3ED, UK

© 2016 Copyright by Williams Electronics Ltd. Data and design subject to change without notice. Supply subject to availability.

www.w-e.co.uk

Document no. A6V10229993 Edition 01.06.2016